



Riverstone Holdings Ltd

Corporate Presentation FY2024



DISCLAIMER

This presentation may contain forward looking statements that involve risks and uncertainties. Actual future performance, outcomes and results may differ materially from those expressed in forward looking statements as a result of a number of risks, uncertainties and assumptions. Representative examples of these factors include (without limitation) general industry and economic conditions, interest rate trends, cost of capital availability, competition from other companies, shifts in customer demands, customers and partners, changes in operating expenses, including employee wages, benefits and training, governmental and public policy changes and the continued availability of financing in the amounts and the terms necessary to support future business. You are cautioned not to place undue reliance on these presentation and the information contain therein, which are based on current view of management on future events.

Without prejudice to or derogating from the generality of the foregoing, no representation or assurance is given by Riverstone that this presentation contain all information that an investor may require. To the extent permitted by applicable law, Riverstone or its related persons (and their respective directors, associates, connected persons and/or employees) shall not be liable in any manner whatsoever for any consequences (including but not limited to any direct, indirect or consequential losses, loss of profits and damages) arising from the reliance or use of the information contain in this presentation.

Investors are advised to make their own independent evaluation from this presentation, consider their own individual investment objectives, financial situation and particular needs and consult their own professional and financial advisers as the legal, business, financial, tax and other aspects as investors may regard as relevant.





- Business Overview
- Key Milestones
- Group Structure
- Financial Highlights
- Investment Merits
- ESG Presentation







Manufacturing

1 High Tech Cleanroom Gloves

2 Premium Healthcare Gloves

3 Cleanroom Consumables





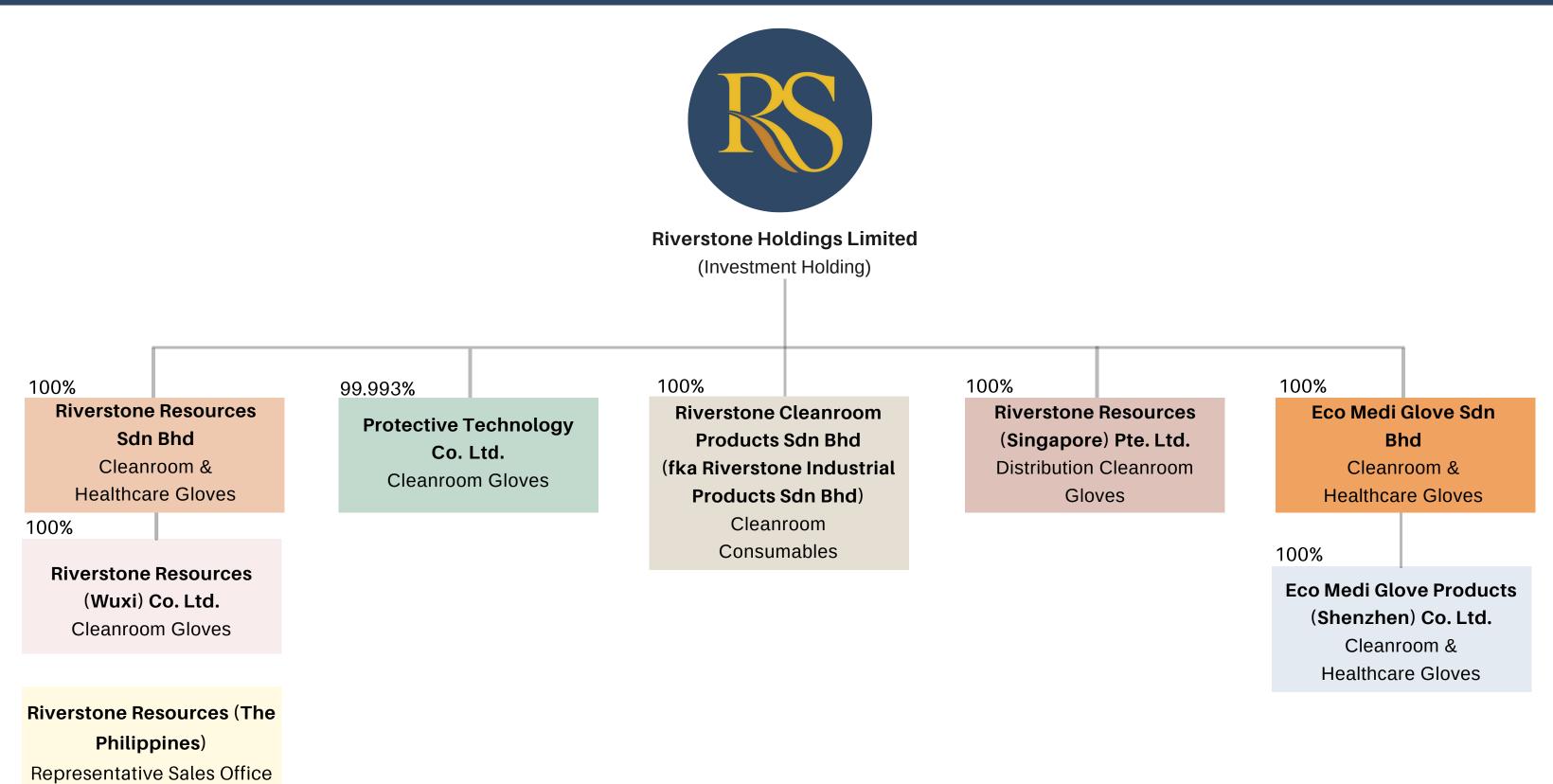
KEY MILESTONES



Established to provide glove Eco Medi Glove S/B, a subsidiary launched a chlorination, laundry and Successfully listed on the five-year expansion plan to bring total packaging services to glove Mainboard of Singapore production capacity to 8.6 billion (later revised manufacturers in Malaysia Exchange (SGX:AP4) in 2017 to 9.0 billion) by the end of FY2018 2020-2024 1989 1994 2006 2009 2013 Launched further expansion Pioneered the manufacture of Diversified into production of plan to add another 1.5 premium healthcare gloves nitrile cleanroom gloves in billion pieces to 10.5 billion Malaysia pieces in total annual production capacity



GROUP STRUCTURE





BUSINESS SITES







MALAYSIA (BUKIT BERUNTUNG)

RIVERSTONE CLEANROOM PRODUCTS SDN BHD

fka RIVERSTONE INDUSTRIAL PRODUCTS SDN BHD



MALAYSIA (TAIPING)

RIVERSTONE RESOURCES SDN BHD








BUSINESS SITES





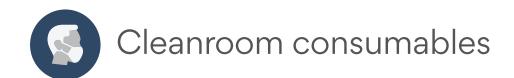




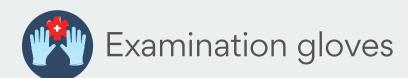
BUSINESS SEGMENT

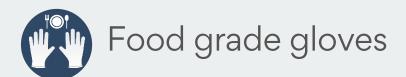
01. CLEANROOM BUSINESS





02. HEALTHCARE BUSINESS










CLEANROOM BUSINESS



01 Introduction

Cleanroom gloves: **To protect semiconductor products** from contamination, corrosion & ESD.

02 Product Suite

- Nitrile gloves
- Latex gloves
- Finger cots
- Packaging Materials
- Face mask

03 Business Model

- (i) Riverstone is an own-brand manufacturer (OBM), developing high tech cleanroom gloves that's sold directly to customers via regional offices
- (ii) Riverstone provides solutions for contamination, corrosion & ESD to customers

04 Market



High end electronics & semiconductor sector

HDD, Mobile, Automotive, Chips, Aerospace



Pharmaceutical sector



HEALTHCARE BUSINESS



01 Introduction

Healthcare gloves offer users a protection barrier against biohazards whilst performing general medical practices.

03 Business Model

- (i) Riverstone develops in-house & produce specialty gloves
- (ii) Riverstone is an OEM for selected customers

02 Product Suite

- Procedure gloves
- High risk gloves
- Hand specific gloves
- Dental gloves
- Accelator free gloves

04 Market



Hospitals, Laboratories, Nursing homes



Manufacturers, Restaurants, Airlines, Hotels



YOY Comparison

QOQ Comparison

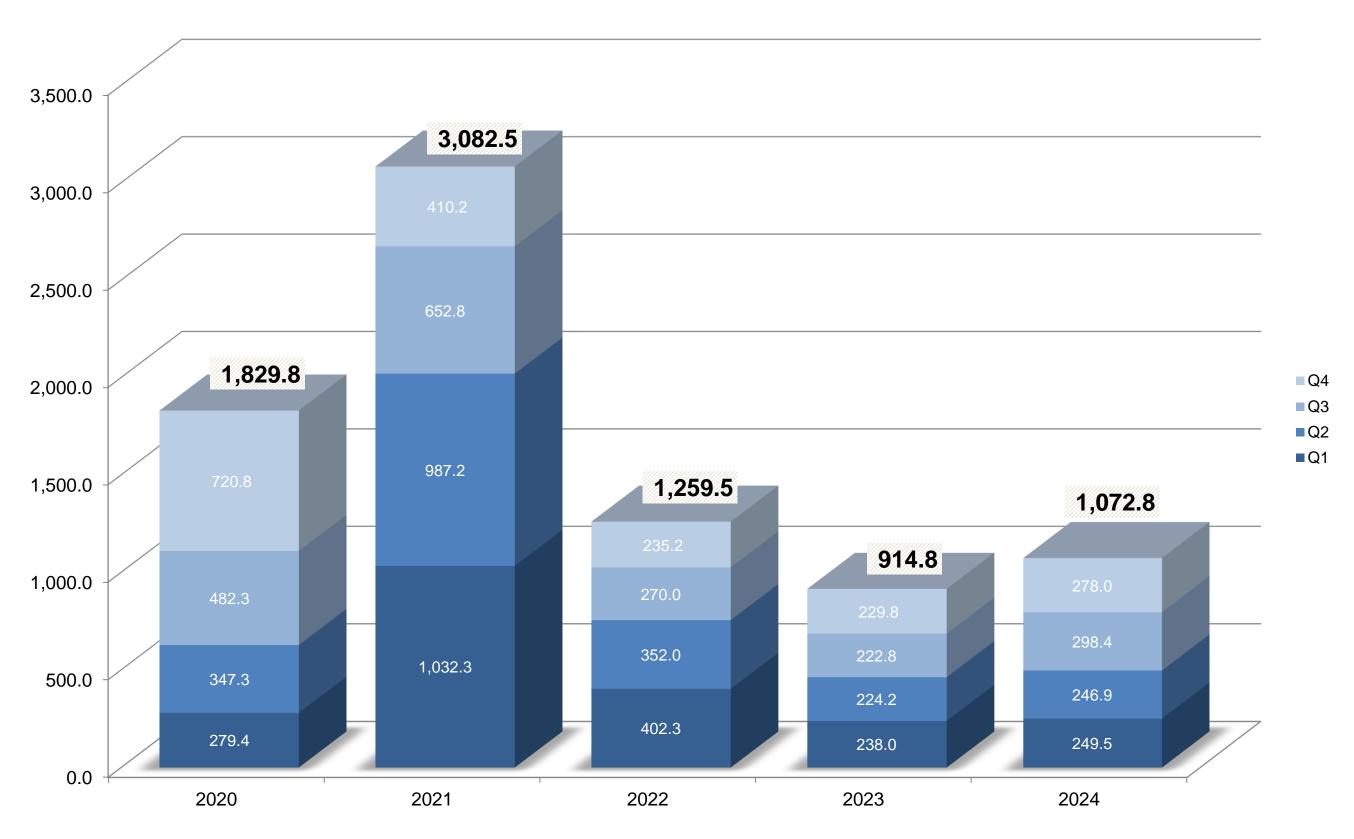
Result Overview

Result Overview

	FY2024 (RM'000)	FY2023 (RM'000)	Change (%)	4Q FY2024 (RM'000)	3Q FY2024 (RM'000)	Change (%)
Revenue	1,072,833	914,776	17.3	278,043	298,435	(6.8)
Gross Profit	390,089	295,511	32.0	89,783	103,613	(13.3)
Profit Before Tax	358,687	279,350	28.4	84,573	90,400	(6.4)
Net Profit	286,932	220,376	30.2	70,044	72,200	(3.0)

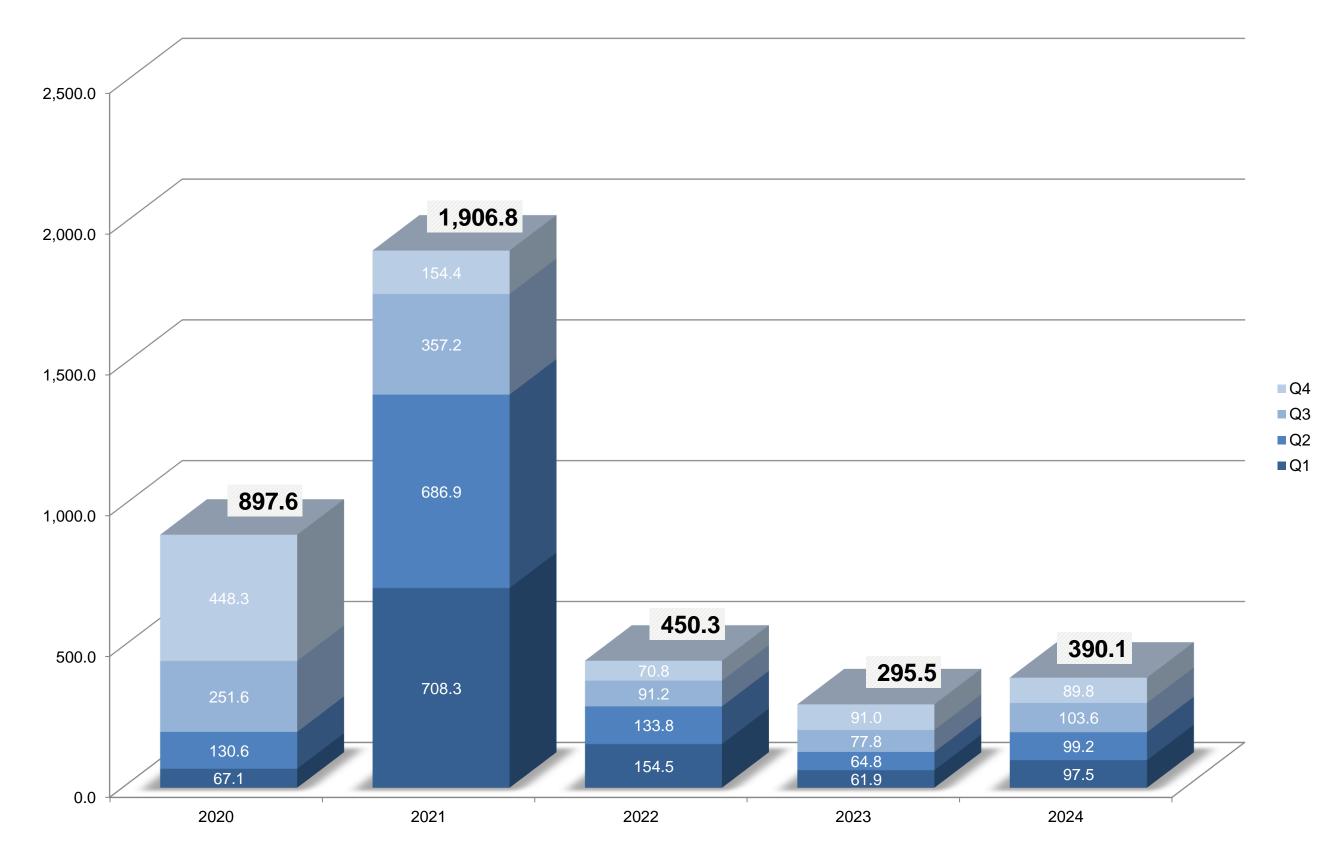


Revenue (RM'million)



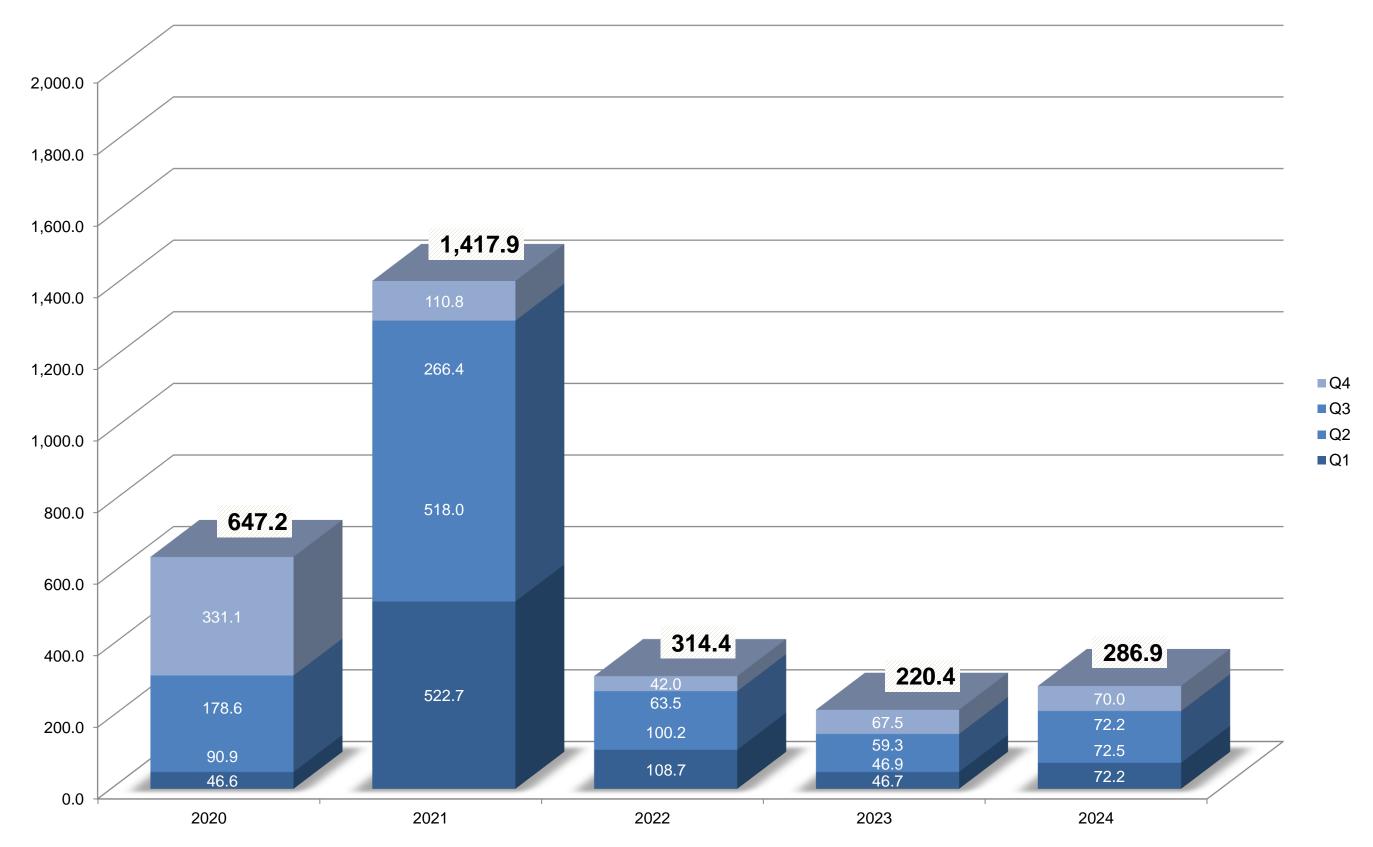


Gross Profit (**RM'million**)



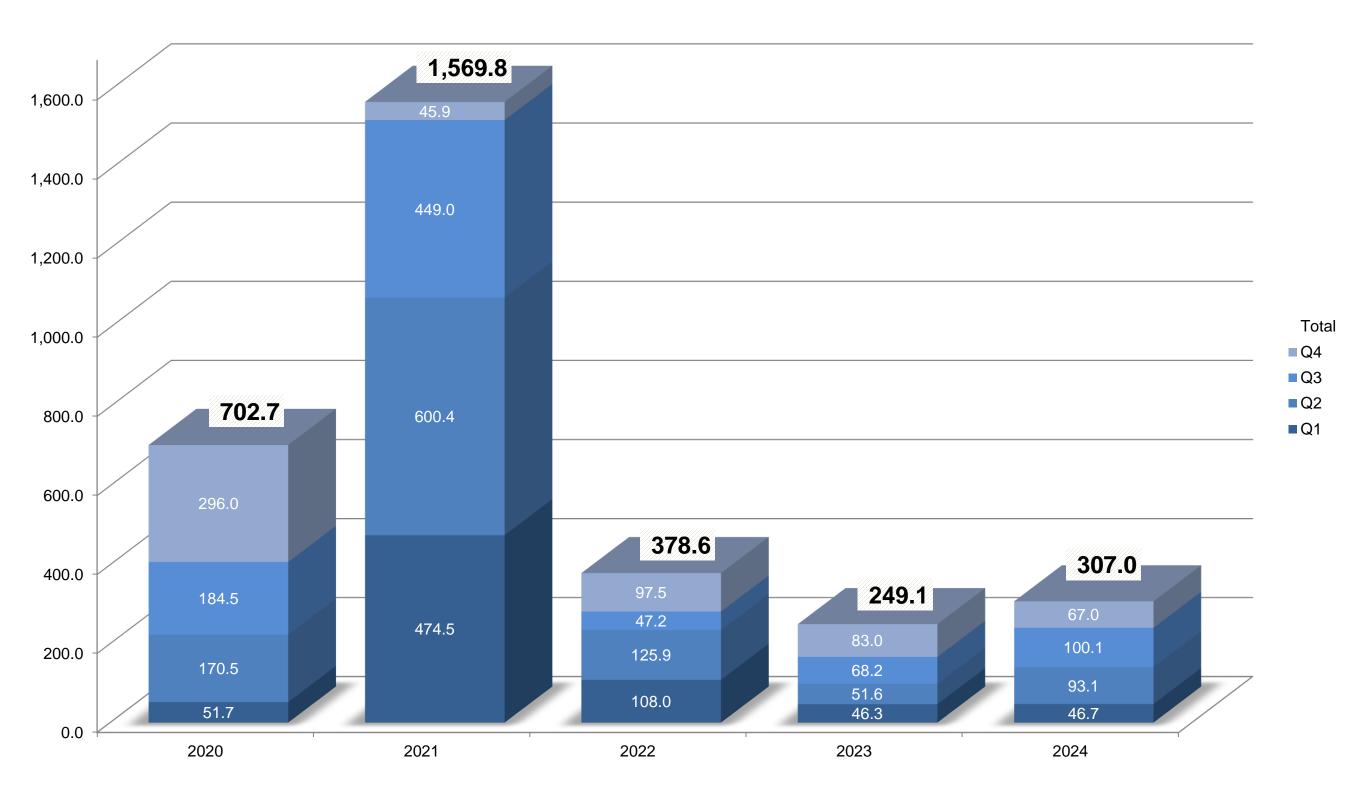


Net Profit (RM'million)



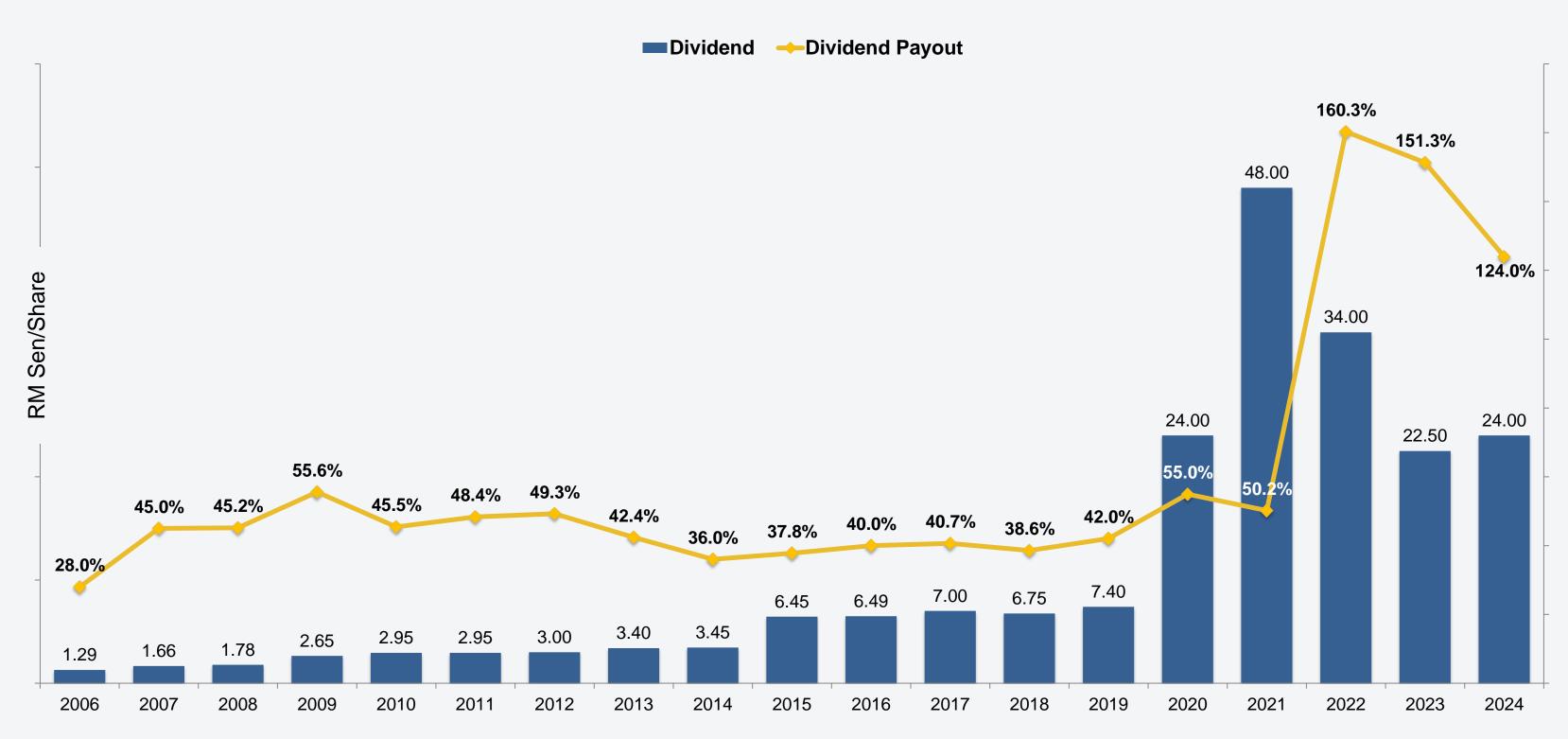


Operating Cash Flow (RM'million)





Sustainable Dividend since IPO



^{*} Figures adjusted for the share split and warrant issuance



ADVANTAGES & OPPORTUNITIES

Competitive Advantages





Leading in-house technology (in terms of Electrostatic Discharge properties)



Partnership & collaboration with customers





State-of-the-art product testing facilities



High barrier to entry for cleanroom gloves

RS

INVESTMENT MERITS

RESILIENT BALANCE SHEET AT ALL TIMES SINCE 2006

- Net cash position
- Sustainable positive operating cash flow

CONSISTENT DIVIDEND PAYOUT

Consistent payout since listing

DISTINCTION FROM PEERS

- 2 sources of revenue (diversified)
- High tech cleanroom gloves
- Premium healthcare gloves

EXTENSIVE R&D

- Consistent product development track record
- Solutions provider to customers
- Dedicated R&D team led by a chemist with 31+ years of experience

FLEXIBLE PRODUCTION FACILITIES

- Not dependent on single type of product
- Flexible to produce customisable products which provide higher valueadd

ESG FOCUS

• Committed to a sustainable future and ESG improvement



RECENT CHALLENGES

Challenges



Competition from newcomers & Chinese manufacturers



Increase in gas, utility and labour cost



Overcapacity of medical gloves in industry



Macroeconomic headwinds such as price competition, inflation, and rising costs

Solutions



Diversified into 2 sources (Cleanroom & Medical)



Well-established with greater experience/expertise (Customer trust)



Cost management (Product streamlining)



Financially healthy and continuing R&D efforts





ESG presentation 2025

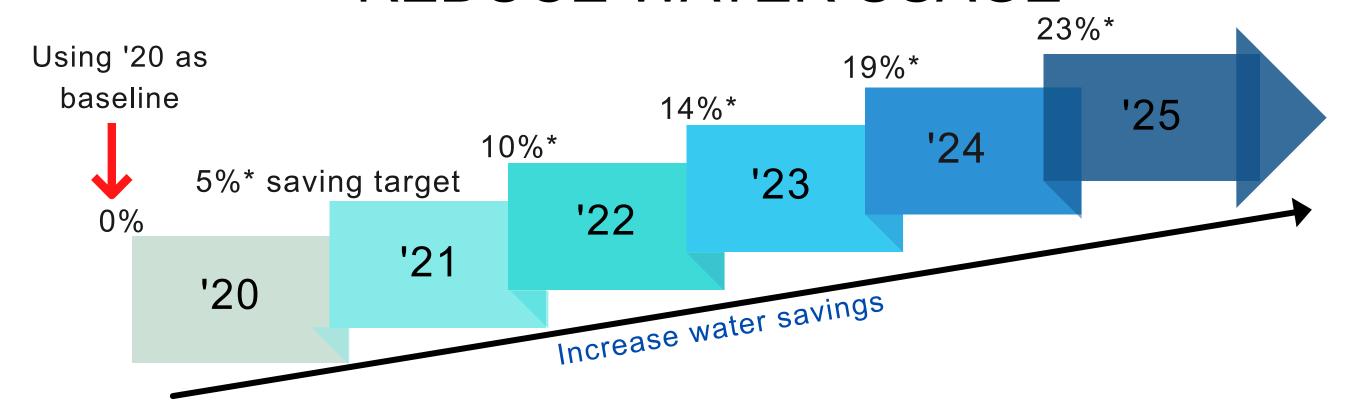




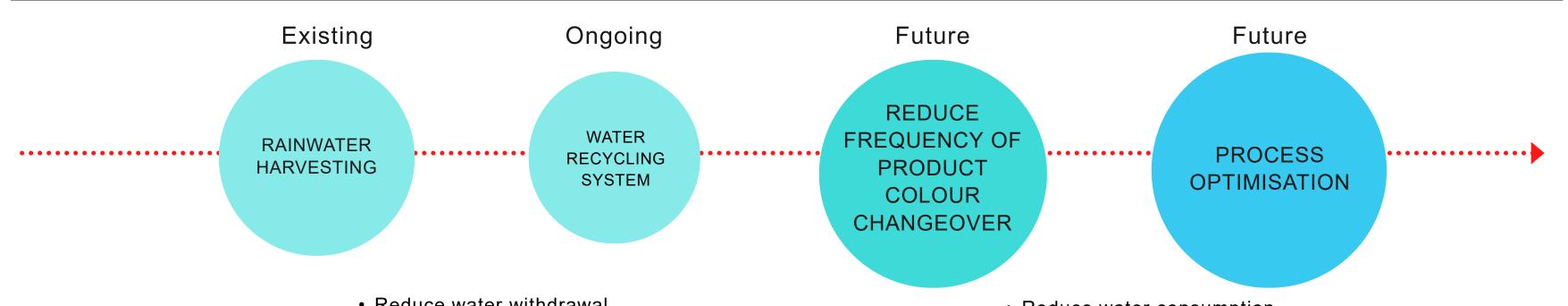




REDUCE WATER USAGE



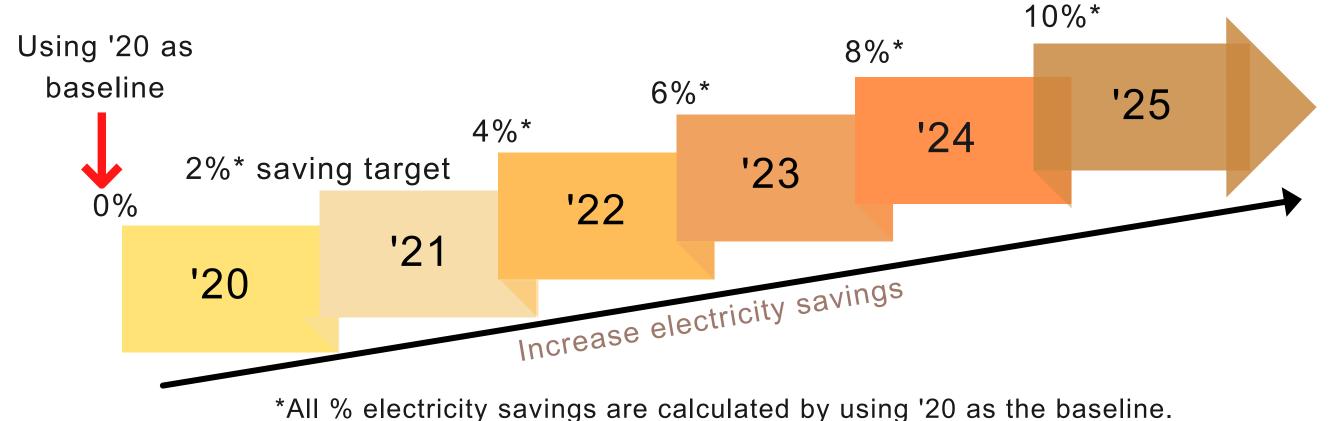
*All % water savings are calculated by using '20 as the baseline.

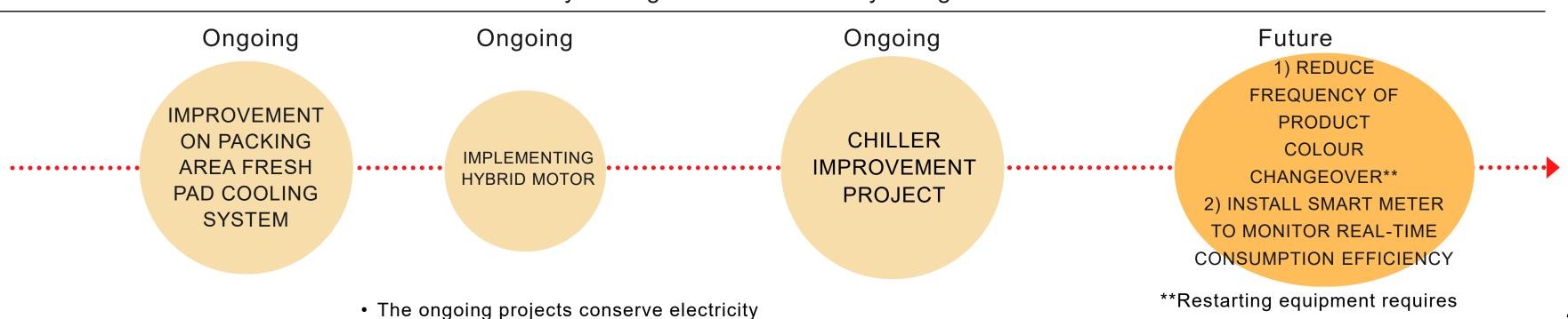


higher electricity consumption



REDUCE ELECTRICITY CONSUMPTION









REDUCE WASTAGE

Reduce Frequency of Product Colour Changeover



"When different product colours are requested, WASTE is created due to PRODUCT CHANGEOVER"

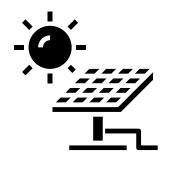
Reduced Product Colour Options = Fewer Changeovers = Waste is Minimised






SUSTAINABLE ENERGY WITH EMISSION REDUCTION





• Total solar capacity is now 2,474 kWp.



• Reduces greenhouse gas emission by over 1,500 tCO₂/year.



• Biomass is a renewable energy source from byproducts (sawdust, wood chips & palm kernels).

Biomass



 Continuous Emission Monitoring System (CEMS) has been installed to improve emission observations




SOCIAL INITIATIVES




 Built our own workers' hostel equipped with gymnasium, indoor sports arena, first aid room, barber shops, grocery shops, and laundry services.











SOCIAL INITIATIVES



Employee Welfare


- Provide fair and competitive remuneration with comprehensive benefits to our employees
- Periodically reward employees with incentives on top of annual increment and bonus
- Provide all employee with insurance and medical benefits



- Provide technical and soft skills training, language classes, and local cultural adaptation classes to all local and foreign employees.
- Continue to support our employees to pursue higher education.
- Arrange customer and supplier site visits to provide different industry exposures.



SOCIAL INITIATIVES



 Occasionally buy and distribute packaged meals to underprivileged groups







CORPORATE GOVERNANCE

CORPORATE GOVERNANCE

"We believe sound corporate governance practices lead to proper functioning of the company"

BOARD STRUCTURE 2/2

• Comprises 4 independent directors, 2 executive directors and 2 alternate directors.

COMMITTEES



- Audit Committee: 3 independent directors.
 - Remuneration Committee: 3 independent directors.
 - Nominating Committee: 2 independent directors and an executive director.

Voluntary Quarterly Financial Reporting

- Consistently publish quarterly business update voluntarily despite SGX relaxation rule for PLCs to only report half-yearly results since Feb '20.
- change to voluntary disclosure of quarterly financial results effective from Nov '22.



CORPORATE GOVERNANCE



MANAGEMENT DIVERSITY



- Gender balance in management and country representatives.
- Diverse Board with wide-ranging expertise, background and knowledge.

ESG COMMITTEE



- Comprises representatives from 9 departments (Production, Engineering, R&D, Maintenance, QA, Health & Safety, Finance, Sales & Marketing and HR).
- Appointed individual country heads (China, Thailand and Malaysia) to the committee.
- Responsible for the continuous improvement of the company's performance in ESG aspects.



CERTIFICATIONS & COMPLIANCES





Internation of the Internation o



45001:2018





14001:2015 9001: 2015









Responsible Business Alliance Formerly the Electronic Industry Citizenship Coalition

Advancing Sustainability Globally



THANK YOU